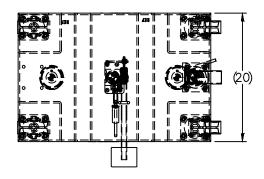
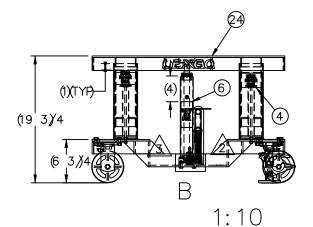
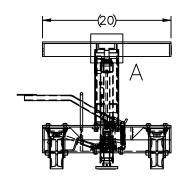
492209







Foot and Electric Hydraulic Lift Table

- AC and DC power option available.
- 0.25" reinforced steel top and base.
- 2 rigid and 2 swivel 5" diameter steel wheels and 1 floor lock on 20" x 30" and 30" x 30" models.
- 4 swivel 5" diameter steel wheels and 2 floor locks on 30" x 40" models.
- Precision telescoping guide tubes.

Specs

•	Capacity:	2000 lbs
•	Table size:	20" x 30"
•	Lowered height:	20"
•	Raised height:	32"
•	Caster:	5"
•	Lift:	12"
•	Weight(foot opp.):	208 lbs
•	Weight(electric opp.):	285 lbs

FINISH: Lexco Green

